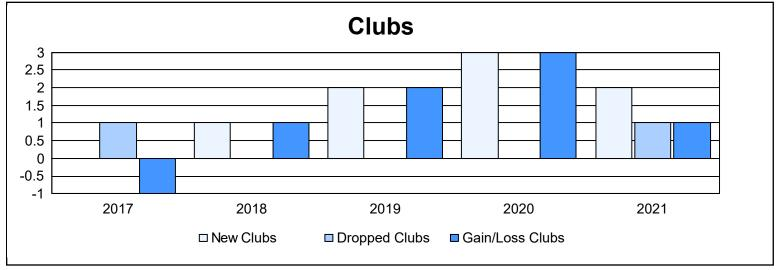
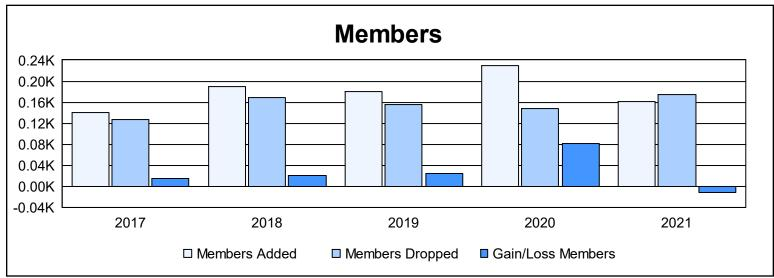
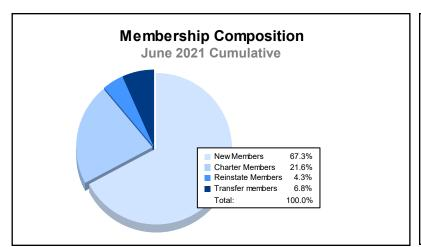
District J 1

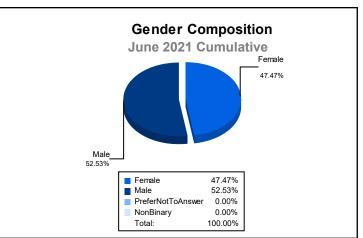
As of June 2021 Cumulative

Year	New Clubs	Dropped Clubs	Gain/ Loss Clubs	New Members	Charter Members	Reinstate Members	Transfer Members	Total Member Added	Total Members Dropped	Gain/ Loss Members
2016-2017	0	1	-1	126	6	2	7	141	127	14
2017-2018	1	0	1	129	44	7	9	189	169	20
2018-2019	2	0	2	122	51	7	1	181	156	25
2019-2020	3	0	3	141	67	1	20	229	148	81
2020-2021	2	1	1	109	35	7	11	162	174	-12
Average	2	0	1	125	41	5	10	180	155	26









MBR0065 Page 2 of 2 5/10/2022 2:53:37AM